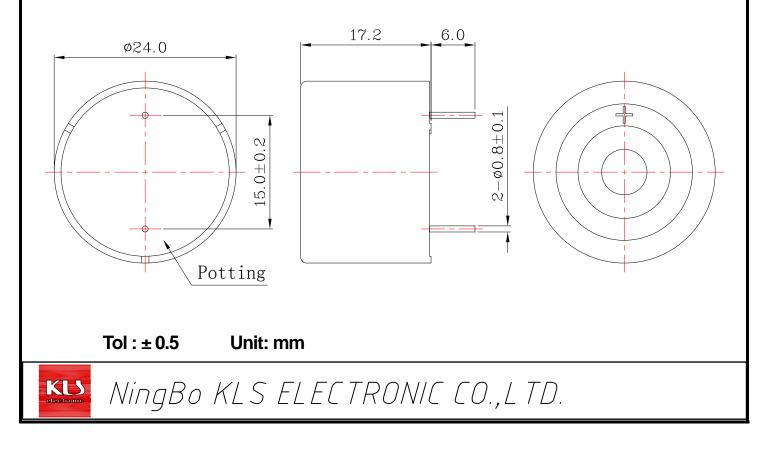
## A. SCOPE

This specification applies Internally driven piezo buzzer, L-KLS3-PB-24\*17

#### **B. SPECIFICATION**

No.	ltem	Unit	Specification	Condition
1	Oscillation Frequency	KHz	3.7±0.5	
2	Operating Voltage	VDC	3~20	
3	Rated Voltage	VDC	12	
4	Current Consumption	mA	MAX. 15	at Rated Voltage
5	Sound Pressure Level	dB	MIN. 95	at 30cm at Rated Voltage
6	Tone		Constant	
7	Operating Temperature	°C	-40~ +85	
8	Storage Temperature	°C	-40 ~ +105	
9	Dimension	mm	Ф24 х Н17	See appearance drawing
10	Weight (MAX)	gram	6	
11	Housing Material		PPO( Black )	
12	Leading Pin		Tin Plated Brass(Sn)	See appearance drawing
13	Environmental Protection Regulation		RoHS	

# C. APPEARANCE DRAWING

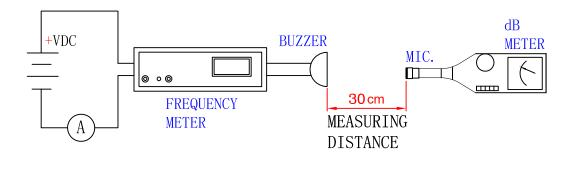


# **D.TESTING METHOD Standard Measurement conditions**

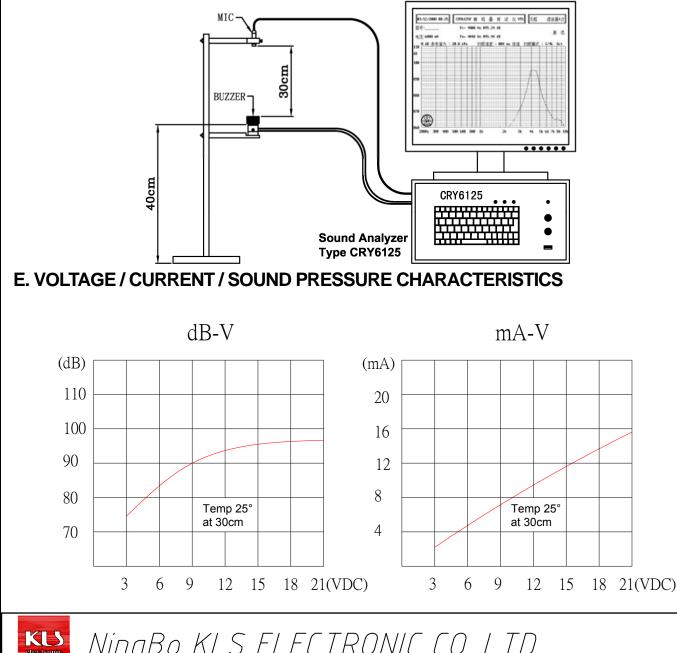
Temperature:25±2°C Humidity:45-65%

# Acoustic Characteristics:

The oscillation frequency, current consumption and sound pressure are measured by the measuring instruments shown below



#### In the measuring test, buzzer is placed as follows:



NingBo KLS ELECTRONIC CO.,LTD.

#### F. RELIABILITY TEST

NO.	ITEM	TEST CONDITION AND REQUIREMENT		
	II'sh Tanan amtana	After being placed in a chamber with 70±2°C for 96 hours and then		
1	High Temperature	being placed in normal condition for 2 hours.		
	Test (Storage)	Allowable variation of SPL after test: ±10dB.		
	Low Temperature Test (Storage)	After being Placed in a chamber with -30±2°C for 96 hours and then		
2		being placed in normal condition for 2 hours.		
		Allowable variation of SPL after test: ±10dB.		
	Humidity Test	After being Placed in a chamber with 90-95% R.H. at 40±2°C for 96		
3		hours and then being placed in normal condition for 2 hours.		
		Allowable variation of SPL after test: ±10dB.		
	Temperature Cycle	The part shall be subjected to 5 cycles. One cycle shall be consist of :		
		+60°C		
		+25°C +25°C		
4				
	Test	- 20°C		
		$\begin{array}{ c c c c c c c c c c c c c c c c c c c$		
		- 3hours		
		Allowable variation of SPL after test: ±10dB.		
_	Drop Test	Drop on a hard wood board of 4cm thick, any directions ,6 times,		
5		at the height of 75cm.		
		Allowable variation of SPL after test: ±10dB.		
	Vibration Test	After being applied vibration of amplitude of 1.5mm with 10 to 55 Hz		
6		band of vibration frequency to each of 3 perpendicular directions for 2 hours.		
		Allowable variation of SPL after test: ±10dB.		
		Lead terminals are immersed in rosin for 5 seconds and then		
	Solderability Test	immersed in solder bath of $+300\pm5^{\circ}$ C for $3\pm1$ seconds.		
7		90% min. lead terminals shall be wet with solder		
	1050	(Except the edge of terminals).		
	Terminal Strength	The force of 9.8N(1.0kg) is applied to each terminal in axial direction for		
8		10 seconds.		
	Pulling Test	No visible damage and cutting off.		
TEST CO	ONDITION.			
		a) Temperature : +5 ~ +35 $^\circ$ C b) Humidity : 45-85% c) Pressure : 860-1060mbar		
		a) 温度:+5~+35℃ b) 湿度:45-85% c) 气压:860-1060mbar		
Judgmer	t Test Condition :	a) Temperature : +25 $\pm$ 2°C b) Humidity : 60-70% c) Pressure : 860-1060mbar		

#The feat Condition : a) iemperature : +25 ± 2 ℃ b) Humidity : 60-70% c) Pressure : 600-1060mbar 争议时测试条件 : a) 温度 : +25 ± 2 ℃ b) 湿度 : 60-70% c) 气压 : 860-1060mbar



NingBo KLS ELECTRONIC CO.,LTD.

